The early noughties - Treating to Target

ROBERT EJ RYDER

Br J Diabetes 2022;22(Supp1):S36-S39

Key words: Type 2 diabetes, insulin dose, basal insulin, Treat to Target, insulin glargine, fasting glucose, HbA_{1c}, 100 years insulin anniversary

80 years after the discovery of insulin, the early noughties

The era 80 years after the discovery of insulin, the early noughties, could perhaps be labelled the "Treat to Target" era. The United Kingdom Prospective Diabetes Study (UKPDS), as described elsewhere in this supplement by Professor Rury Holman, 1 showed that whilst the microvascular complications were reduced in the intensive arm, the HbA_{1c} relentlessly rose as beta cells relentlessly failed (Figure 1a) no matter whether patients were in the intensive or conventional treatment arm. The study also showed that the lower the HbA_{1c} the less likely there are to be microvascular events (Figure 1b).

Diabetes care in the UK in the 1990s

Against this background it is worth considering what diabetes care was like in the 1990s when I was a young, newly appointed consultant. The typical referral letter from GP to hospital consultant read: "Glycosuria – please do the needful". The majority of GPs considered diabetes to be a hospital problem and most patients were referred. Diabetologists were relatively few in number in those days, and most also covered endocrinology and general medicine as well as all aspects of diabetes care. The upshot was that diabetes clinics were swamped, and care was very much less than optimum. The approach to treatment of type 2 diabetes (T2DM) was not particularly aggressive (Figure 2). Patients tended to have poor glycaemic control and to remain with poor glycaemic control. Once the patient was reluctantly started on insulin, the approach to dose adjustment was lax and unaggressive, and poor glycaemic control persisted (Figure 3).

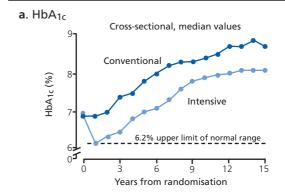
As the noughties commenced, things were starting to improve with more and more diabetes centres coming into existence, more consultant diabetologists being appointed, increasing numbers of Diabetes Specialist Nurses and primary care becoming more involved. Nevertheless, reluctance to start insulin remained and when

Address for correspondence: Dr Bob Ryder

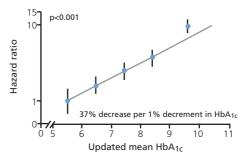
Sandwell & West Birmingham NHS Trust, City Hospital, Dudley Road, Birmingham B18 7QH, UK E-mail: bob.ryder@nhs.net

https://doi.org/10.15277/bjd.2022.360

Figure 1. a. Change in HbA_{1c} with time in the UKPDS. HbA_{1c} relentlessly deteriorates with time, both for patients in the conventional treatment arm and in the intensive treatment arm; **b**: The hazard ratio for microvascular events at different levels of HbA_{1c} in the UKPDS. As the HbA_{1c} rises the risk of microvascular events increases



b. Microvascular endpoints



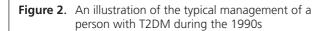
Figures 1a and 1b are adapted from the slides shown at the presentation of the UKPDS at the FASD in Barcelona in 1998

eventually the patient was started on insulin, typically it was on twice-daily insulin mixtures and typically the dose was increased by two units for each dose when the Health Care Professional (HCP) met the patient. The frequency of the adjustments depended on availability of HCPs. Typically, oral hypoglycaemic agents (OHA) were discontinued when insulin was started.

The revolution from Finland

It was at this time that the work of Professor Hannele Yki-Jarvinen, from Finland, came to great prominence and made a considerable difference. The era and her contribution were especially memorable because of the way many of us got to know of her

S36 THE BRITISH JOURNAL OF DIABETES



- · Diet wait a few months
- · Reinforce diet wait a few months
- Patient misses appointment a few more months pass
- Reluctantly add OHA in low dose wait a few months
- Patient misses appointment a few more months pass
- Increase the OHA dose by a small amount a few more months pass
- Reinforce diet wait a few months
- Increase OHA again a few more months pass
- Patient misses appointment a few more months pass
- Increase OHA again a few more months pass
- Add another OHA a few more months pass
- Patient misses appointment a few more months pass
- Increase dose of second OHA
- Eventually switch to insulin with reluctance

OHA, oral hypoglycaemic agents

S HbA_{1c} remains
Persistently elevated
whilst weeks turn
into months and
months turn
into years

work. She would present at national and international meetings with great authority and force. Like an Old Testament prophet preaching to the multitudes, she harangued her cowering audiences about how badly they were managing their patients, how awful that was for those patients, and how they could and should manage them very much better – and that it was easy to do that!

Figure 4 outlines the patient-led Treating to Target (T2T) approach that she recommended.²⁻⁴ Her work showed that the best insulin regime was bedtime long-acting insulin with continuation of metformin.^{4,5} She pointed out that if, as in the traditional approach, the insulin dose is increased by 4 IU at each two-monthly consultation with an HCP (NB in reality consultations were far less frequent than two-monthly), an increment of only 24 IU/day could be achieved in one year; whereas if the insulin dose is increased by 2 IU every three days by the patient, an increment of 240 IU/day could be achieved in one year (Figure 4b).⁴ Even though T2DM is characterised by insulin resistance, it was clear that patient-led T2T would be able to find the optimum dose for most patients relatively rapidly.

The Treat to Target study

At about this time the first long-acting insulin analogue was

Figure 3. An illustration of a typical approach to insulin treatment in a person with T2DM during the 1990s

- Typically, most patients on twice daily insulin mixtures
- Dose adjustments by health professional from time to time – depending on availability of health professional
- Typically, the health professional would increase each dose by 2 units at each consultation



launched, insulin glargine. Figure 5 shows the comparison of profile between insulin glargine and NPH insulin, showing a much flatter profile for the former.⁶ In the wake of this, the "Treat to Target Study" was undertaken to compare insulin glargine and NPH insulin. The results were presented by Dr Julio Rosenstock and Dr Matthew C Riddle at the EASD in Budapest in 2002,^{7,8} and were later published in Diabetes Care.⁹ In all, 756 insulin-naïve people with T2DM with inadequate glycaemic control on one or two oral agents (sulphonylureas, metformin, thiazolidinediones) were compared in this 24-week, multicentre, randomized, parallel, open-label trial.9 The insulin starting dose was 10 IU, and dosage was adjusted weekly by a forced-titration schedule seeking fasting plasma glucose (FPG) ≤5.6 mmol/L (≤100 mg/dL) unless prevented by hypoglycaemia. Figure 6 shows the weekly insulin forced titration algorithm that was used.9 The study demonstrated that by intention-to-treat analysis, both insulin glargine and NPH insulin achieved good control: mean FPG fell to 6.50 and 6.68 mmol/L and mean HbA_{1c} to 6.96and 6.97%, respectively.7-9 57% and 58% of patients in the insulin glargine and NPH insulin groups, respectively, ended the trial with HbA_{1c} ≤7%.⁷⁻⁹ More patients treated with insulin glargine achieved HbA_{1c} ≤7.0% without experiencing nocturnal hypoglycaemia (33 vs 27%; p<0.05).⁷⁻⁹ Treatment with insulin glargine caused less nocturnal hypoglycaemia than NPH insulin (532 vs 886 events, p<0.002, in 40% vs 49% of subjects; p<0.01).7-9

- **Figure 4. a.** The patient-led Treat to target approach promoted by Professor Yki-Jarvinen. Professor Yki-Jarvinen maintained that when this approach was used, most patients would reach target though it might require a lot of insulin; **b.** A comparison between the potential insulin doses achieved during a year following the conventional insulin dosing approach compared to the patient-led treat to target approach of Professor Yki-Jarvinen
- a. Start bedtime long-acting insulin 10 units
 - Patient measures fasting glucose every morning
 - If 3 consecutive readings > 5.5 mmol/L patient increases dose by 2 units
- If the insulin dose is increased by 4 IU at each 2 monthly consultation with a health professional an increment of only 24 IU/d could be achieved in 1 year.
 - If the insulin dose is increased by 2 IU every 3 days by the patient an increment of 240IU/d could be achieved in 1 year.

Figure 5. A comparison between the profiles of insulin glargine (Lantus), that of NPH insulin and normal physiological basal insulin. Trial details: A doubleblind study in healthy volunteers over three days. Constant plasma glucose level was 5.0 mmol/L Glucose infusion rate* (mg/kg/min) Lantus 0.4 (U/kg body wt o.d. NPH 0.4 U/kg body wt o.d. Control 5. 10 18 20 Time (hours) after administration *Determined as amount of glucose infused to maintain constant plasma glucose levels (hourly mean values) n=15. Figure is adapted from reference 6.

The patient-led algorithm wins

Professor Yki-Jarvinen undertook her own version of an NPH vs glargine T2T study, the LANMET study, using her patient-led titration algorithm (Figure 4a) and found a similar result.¹⁰

To help resolve the issue as to which T2T insulin titration algorithm was best, the USA HCP-led one (Figure 6) or the Finnish patient-led one (Figure 4a), Professor Melanie Davies undertook the AT.LANTUS study to compare the two algorithms in a head-to-head study. This showed a greater improvement in HbA $_{1c}$ with the patient-driven algorithm but with slightly more hypoglycaemia (Figures 7a and 7b).

Inner-city West Birmingham

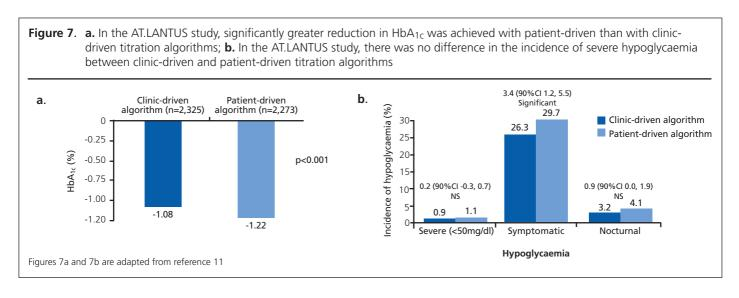
I was very inspired by the aforementioned harangues of Professor Yki-Jarvinen and became a disciple of hers. I started using a patient-led T2T approach, adapted from the Finnish protocol, throughout inner-city West Birmingham and undertook an audit.

Figure 6. The treat to target forced titration regimen used in the (Treat to Target study). See references 4-6 Start with 10 IU/day bedtime basal insulin dose and adjust weekly - clinic driven Self-monitored FPG for two Increase in consecutive days with no insulin dose episodes of severe hypoglycemia (IU/day) or PG \leq 4.0 mmol/L (72 mg/dL) 5.6-6.7 mmol/L (100-120 mg/dL) 2 6.7-7.8 mmol/L (120-140 mg/dL) 4 7.8-10.0 (14-180 mg/dL) 6 >10.0 mmol/L (180 mg/dL) 8 Treat to Target FPG ≤5.6 mmol/L (100 mg/dL)

We were able to conclude that in 'real world' unselected patients in an inner-city area, 41% achieved an $HbA_{1c} \le 7\%$. ^{12,13} That was a remarkable finding at the time, especially considering how things had been prior to this change of approach (Figures 2 and 3). The learnings from this audit paved the way for the ABCD nationwide audit programme, which started in 2008 and has been going from strength to strength ever since. ¹⁴

Better analogues but patient-driven T2T remains the best way

Since that time, many more agents have become available to be used before insulin is added: these include metformin, sulphonylureas, pioglitazone, gliptins, SGLT2 inhibitors and GLP-1 receptor agonists. ¹⁵ If insulin is required, we now have even longer-acting insulin analogues such as insulin degludec and glargine U300, ¹⁶ which facilitate improved glycaemic control with even less hypoglycaemia. Nevertheless, if insulin is required, a patient-driven T2T remains, in my opinion, the best way to dose-titrate for many patients.



S38 THE BRITISH JOURNAL OF DIABETES



Key messages

- 80 years after the discovery of insulin, in the early noughties, the "treat to target" approach to insulin dosing led to a revolution in the management of people with T2DM
- Two algorithms emerged, one patient-led and the other clinic-driven. In a head-to-head study, the patient-led algorithm was marginally superior
- The patient-led algorithm was very simple: the patient administers once-daily long-acting insulin at bedtime starting with 10 units. The patient measures fasting glucose every morning and, if three consecutive readings are >5.5 mmol/L the patient increases the dose by 2 units
- The approach allows the patient to find their ideal basal insulin dose much more rapidly than previously used methods. When this approach was introduced in inner-city West Birmingham, 41% of patients achieved a HbA_{1C} ≤7%

HbA_{1c} or Time-in-Range?

As we move into the future in 2022, the question arises as to what is the best way to assess glycaemic control. It is noteworthy that in a head-to-head randomised controlled trial of insulin glargine u300 and insulin degludec, 16 Time-in-Range rather than HbA $_{1c}$ as primary end point was used to assess glycaemic control. It would make an interesting subject for an ABCD debate: "This house supports replacing HbA $_{1c}$ with Time-in-Range as the optimum way to assess glycaemic control from now on".

Conflict of interest REJR has received speaker fees, and/or consultancy fees and/or educational sponsorships from BioQuest, GI Dynamics and Novo Nordisk.

Funding None.

References

- Holman RR, for the UKPDS Group. A brief history of the UK Prospective Diabetes Study. Br J Diabetes 2022;22(Supp1):S31-S34. https://doi.org/ 10.15277/bjd.2022.359
- 2. Yki-Jarvinen H, Hanninen J, Hulme S, et al. Treat To Target Simply the LANMET Study. *Diabetes* 2004;**53**(suppl 2). Abstract 2181-PO.

- Yki-Järvinen H, Haring H, Zeger S, et al. The relationship between HbA1c, fasting blood glucose (FBG), and hypoglycaemia using insulin glargine versus NPH insulin: a meta-regression analysis in type 2 diabetes (Abstract). *Diabetes* 2003;52(Suppl 1):A149.
- Yki-Jarvinen H, Ryysy L, Nikkila K, et al. Comparison of bedtime insulin regimens in patients with type 2 diabetes mellitus: a randomized, controlled trial. Ann Intern Med 1999;130:389–96. https://doi.org/10.7326/0003-4819-130-5-199003020-00002
- Yki-Järvinen H, Kauppila M, Kujansuu E, et al. Comparison of insulin regimens in patients with non-insulin-dependent diabetes mellitus. N Engl J Med 1992;327(20):1426-33. https://doi.org/10.1056/nejm199211123272005
- Heinemann L, Linkeschova R, Rave K, et al. Time-action profile of the longacting insulin analog insulin glargine (HOE901) in comparison with those of NPH insulin and placebo. *Diabetes Care* 2000;23(5):644-9. https://doi.org/10.2337/diacare.23.5.644
- Riddle M, Rosenstock J. Treatment to target in Type 2 diabetes: successful glycaemic control with less nocturnal hypoglycaemia with insulin glargine versus NPH insulin added to oral therapy. *Diabetologia* August 2002; 45(Suppl 2): A52; Abstract 150.
- 8. Rosenstock J, Riddle M. Treatment to target in Type 2 diabetes: consistent risk reduction of hypoglycaemia with basal insulin glargine as compared with NPH insulin in insulin-naïve patients on oral agents. *Diabetologia* August 2002;**45**(Suppl 2):A259; Abstract 805.
- Riddle MC, Rosenstock J, Gerich J, et al. The treat-to-target trial: randomized addition of glargine or human NPH insulin to oral therapy of type 2 diabetic patients. *Diabetes Care* 2003;26(11):3080-6. https://doi.org/10.2337/diacare.26.11.3080
- Yki-Järvinen H, Kauppinen-Mäkelin R, Tiikkainen M, et al. Insulin glargine or NPH combined with metformin in type 2 diabetes: the LANMET study. *Diabetologia* 2006;49(3):442-51. https://doi.org/10.1007/s00125-005-0132-0
- Davies M, Lavalle-González F, Storms F, et al. Initiation of insulin glargine therapy in type 2 diabetes subjects suboptimally controlled on oral antidiabetic agents: results from the AT.LANTUS trial. *Diabetes Obes Metab* 2008;**10**(5):387-99. https://doi.org/10.1111/j.1463-1326.2008.00873.x
- 12. Ryder REJ, Cutler J, Cull ML, Mills AP. The effect of a "Treat to Target" approach with insulin glargine in patients with persistent poor glycaemic control on traditional treatment with twice daily insulin mixtures. *Practical Diabetes Int* 2007;**24**(2):111.
- Ryder REJ, Cutler J, Cull ML, Mills AP. Application of a "Treat to Target" approach with once daily long acting insulin at bedtime in the "real world" of unselected patients in an inner city area. *Practical Diabetes Int* 2007; 24(2):111
- 14. All ABCD Audit Publications. See: https://abcd.care/all-abcd-audit-publications (accessed 8 November 2022).
- Davies MJ, Aroda VR, Collins BS, et al. Management of hyperglycaemia in type 2 diabetes, 2022. A consensus report by the American Diabetes Association (ADA) and the European Association for the Study of Diabetes (EASD). *Diabetologia* 2022;65(12):1925-66. https://doi.org/10.1007/ s00125-022-05787-2
- Battelino T, Danne T, Edelman SV, et al. CGM-based Time-in-Range Using Insulin Glargine 300 Units/mL Versus Insulin Degludec 100 Units/mL in Type 1 Diabetes: The Head-to-Head Randomized Controlled InRange Trial. Diabetes Obes Metab 2022 Oct 20. Online ahead of print. https://doi.org/10.1111/dom.14898